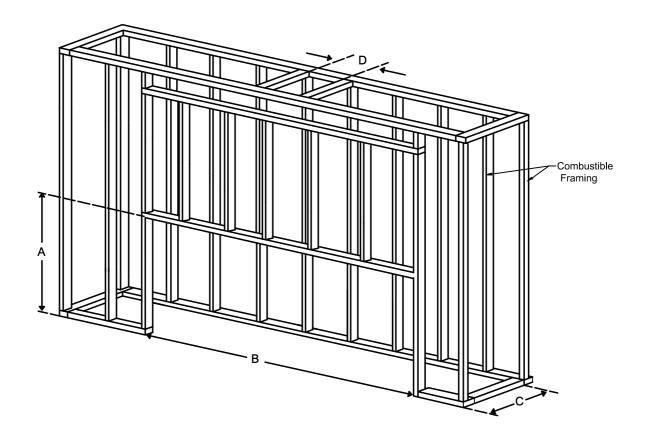
# Framing Information: 77H Front Screen



# **Framing Dimensions**



Model	А	В	С	D
77H Front	41 <sup>1</sup> ½6"	86 ¾"	21 %"	Refer to Vent Manufacturer's Firestop Dimensions

Note: 1. Drawings are not to Scale

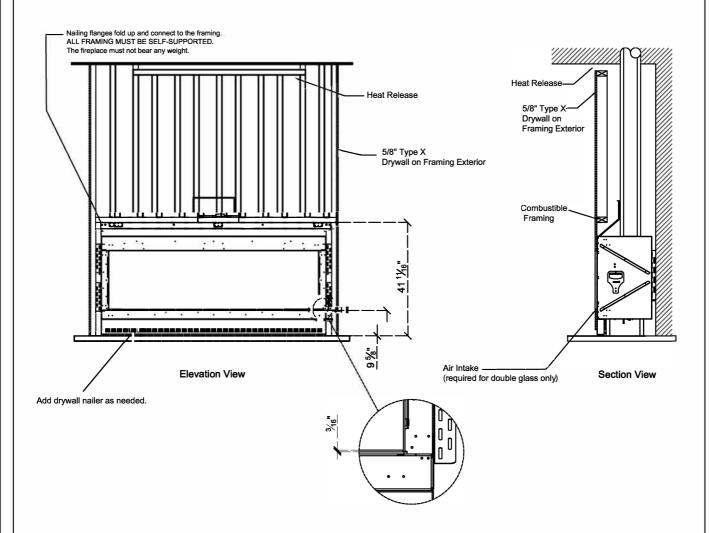
2. All dimensions in inches

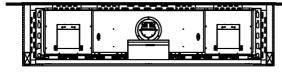
3. No weight can be transferred to the fireplace. ALL FRAMING MUST BE SELF-SUPPORTED.

## Framing Information: 77H Front (Screen)



#### Framing Details





Top View

The valve can be moved 36" from the center of the fireplace in any direction

Note: 1. Drawings are not to Scale

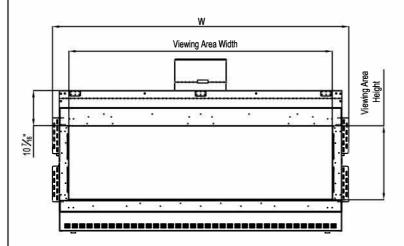
- 2. All dimensions in inches
- 3. No weight can be transferred to the fireplace. ALL FRAMING MUST BE SELF-SUPPORTED.

Page 2 of 3

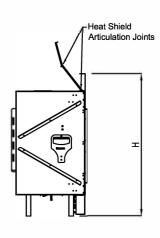
## Framing Information: 77H Front (Screen)



#### **Fireplace Dimensions**

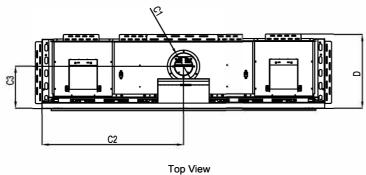


Front View



Heat Shield

Side View



(W)

Width

86 3/4"

(D)

Depth

21 %"

Protective Cover for double

glass tans. Ships on double glass models only.					
C1	C2	СЗ	Viewing Area		
			Front	Side	
7 %"	41 %"	12 ½"	77½" W X 21 ½" H	_	

Note: 1. Drawings are not to Scale

(H)

Height

41 11/16"

Model

77H Front

2. All dimensions in inches